

Food Container Pumps Server Express[™] Pouched Dispensers

SPECIFICATION SHEET

FAST FACTS

Dispensers are available in stainless steel singles, stations, slim stations and black plastic singles, dispense 1 oz max portions adjustable in ¹/₄ oz increments and are ADA Compliant with less than five pounds of pressure required to dispense.

APPLICATIONS

- Serve ketchup, mustard, mayo, tartar sauce and more at customer self-serve stations
- Models for countertop or drop-in applications

DETAILS

- Perfect for high-traffic, self-serve stations; fit up to 5 flavors in a small footprint
- Manage food costs and flavor with precise portion-control
- **Branding-ready** incorporate your brand and flavors for quick product identification
- Countertop and drop-in models are available to suit
 operational needs
- Sealed, sanitary system achieves up to 98% product evactuation











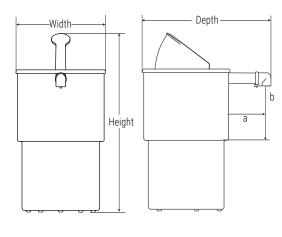
Taste-Boosting, Waste-Reducing.



STAINLESS STEEL SERVER EXPRESS™ SINGLE DISPENSER MODELS: SS-SE

Server Express[®] stainless steel single dispenser is constructed of a stainless steel vessel with a brushed finish, surgical-quality plastic pump and stainless steel lid. Unit dispenses thin, thick, or thicker toppings from a 1¹/₂ gal pouch with a 16 mm fitment. Maximum 1 oz portion can reduce in ¹/₄ oz increments using adjustable lever. NSF listed, BPA Free and ADA Compliant. Two-year warranty.





model/item	drop-in cutout (W x D)
<u>SS-SE 07020</u>	6 ³ /8" x 8 ¹ /2"



SS-SE 07125

Pump connects to a 1.5 gal Cryovac pouch with 16 mm fitment



SS-SE 07020

SERVER EXPRESS" SINGLE STAINLESS STEEL DISPENSERS

order amt	dispenses	model/item	application	description	capacity	dims (H x W x D)	weight	dim a	dim b
		<u>SS-SE 07020</u>		Stainless steel, drop-in	1 E col	10 ⁷ /16" x 6 ³ /8" x 13 ⁵ /8"	0 lb	4 ¹ /4"	5 ¹ /2"
		<u>SS-SE 07125</u>		Stainless steel, countertop	— 1.5 gal	17 ⁹ /16" x 6 ³ /8" x 13 ³ /16"	9 lb	4 ¹ /4"	12 ¹ /2"

ORGANIZE WITH EASE WITH SERVER EXPRESS[™] POUCHED DISPENSERS SERVER-PRODUCTS.COM | 800.558.8722 | 262.628.5600





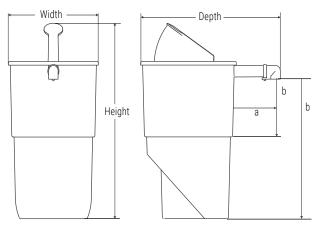
Taste-Boosting, Waste-Reducing.



BLACK PLASTIC SERVER EXPRESS[™] SINGLE DISPENSER MODELS: SE, SS-1SE & SS-2SE

Server Express[™] single dispenser is constructed of a black thermoset polyester vessel, surgical-quality plastic pump and stainless steel lid. Unit dispenses thin, thick, or thicker toppings from a 1¹/₂ gal pouch with a 16 mm fitment. Maximum 1 oz portion can reduce in ¹/₄ oz increments using adjustable lever. NSF listed, BPA Free and ADA Compliant. Two-year warranty.





model/item	drop-in cutout (W x D)
<u>SE 07010</u>	8 1/2" diameter
<u>SE 07000</u>	6 ³ /8" X 8 ¹ /2"





SE 07000

SE 07010



SS-2SE 07300

SERVER EXPRESS[™] BLACK PLASTIC DISPENSERS

order amt	dispenses	model/item	application	description	capacity	dims (H x W x D)	weight	dim a	dim b
		<u>SE 07010</u>		Round, black plastic countertop or drop-in	- 1.5 gal -	17 ⁷ / ₁₆ " x 9 ⁵ / ₈ " x 14"	— 8 lb	4 ⁵ / ₁₆ "	5 1/8"
		<u>SE 07000</u>		Rectangular, black plastic countertop or drop-in		17 ⁵ /8" x 7 ¹ /2" x 14"			
		<u>SS-1SE 67760</u>	8	07000 with st st base, countertop		17 ³/4" x 7 ½" x 14"	10 lb	41/"	10.37
		<u>SS-2SE 07300</u>		(2) 07000 with st st base, countertop		17 ³ /4" x 14 ¹⁵ / ₁₆ " x 14"	17 lb	4 1/2"	12 ³ /4"

ORGANIZE WITH EASE WITH SERVER EXPRESS[™] POUCHED DISPENSERS SERVER-PRODUCTS.COM | 800.558.8722 | 262.628.5600





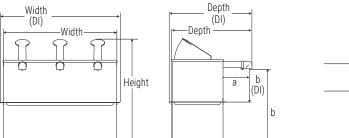
Taste-Boosting, Waste-Reducing.



STAINLESS STEEL SERVER EXPRESS[™] STATION MODELS: SE-2, SE-3, SE-3DI, SE-4, & SE-5

Server Express[®] Stainless Steel Stations are constructed of a stainless steel vessel with a brushed finish, surgical-quality plastic pumps and stainless steel lids. Stations dispense thin, thick, or thicker toppings from 1¹/₂ gal pouches with 16 mm fitments. Maximum 1 oz portion can reduce in ¹/₄ oz increments using adjustable lever. NSF listed, BPA Free and ADA Compliant. Two-year warranty.





model/item	drop-in cutout (W x D)
<u>SE-3DI 07050</u>	16 ³ /8" x 8 ¹ /2"

SERVER EXPRESS[®] SINGLE STAINLESS STEEL STATIONS

order amt	dispenses	model/item	application	description	capacity	dims (H x W x D)	weight	dim a	dim b
		<u>SE-2 07140</u>	8	(2) 07794 pumps, countertop	(2) 1.5 gal	17 ¹ / ₂ " x 11" x 13 ⁵ / ₁₆ "	15 lb	4 ¹ /4"	12 ⁹ /16"
		<u>SE-3 07040</u>	8	(3) 07794 pumps, countertop	(0) 1 F and	17 ¹ /2" x 16 ³ /8" x 13 ⁵ /16"	10 lb	4 1/4"	12 ⁹ /16"
		<u>SE-3DI 07050</u>	8	(3) 07794 pumps, drop-in (DI)	(3) 1.5 gal –	10 ⁷ / ₁₆ " x 17 ¹ / ₄ " x 13 ³ / ₄ "	- 181b -	4 1/4"	5 ⁷ / ₁₆ "
		<u>SE-4 07200</u>	8	(4) 07794 pumps, countertop	(4) 1.5 gal	17 ¹ / ₂ " x 21 ¹³ / ₁₆ " x 13 ⁵ / ₁₆ "	22 lb	4 1/4"	12 ⁹ /16"
		<u>SE-5 07060</u>	8	(5) 07794 pumps, countertop	(5) 1.5 gal	17 ¹ / ₂ " x 27 ³ / ₁₆ " x 13 ⁵ / ₁₆ "	34 lb	4 1/4"	12 ⁹ /16"

ORGANIZE WITH EASE WITH SERVER EXPRESS[™] POUCHED DISPENSERS SERVER-PRODUCTS.COM | 800.558.8722 | 262.628.5600

